2024 US Nationals 2190 Western Horsemanship 19-49 AATR SF/F Section

а н а

Western Horsemanship

LEVEL 3 • PATTERN PP

The drawn description of this pattern is only intended for the general depiction of the pattern. Exhibitors should utilize the arena to best exhibit their horses.

Be ready at marker A.

Jog. Extended jog corners. Stop.

360-degree turn to the right on the haunches, lope corners on correct leads.

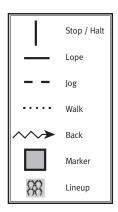
Change of leads.

Lope turn, change of lead.

Extended lope, return to lope at start of straightaway.

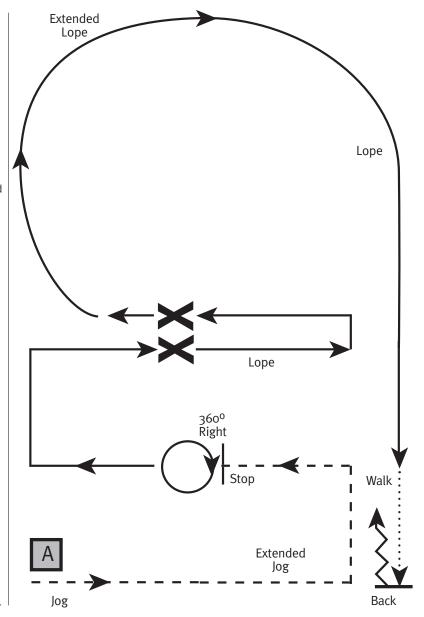
Transition to walk without losing forward motion. Stop and back approximately ten feet.

Return to lineup at the jog or exit arena at the jog.



This pattern is appropriate to use for all age groups

If used at a Regional or National Show, pattern may not be run from the lineup.

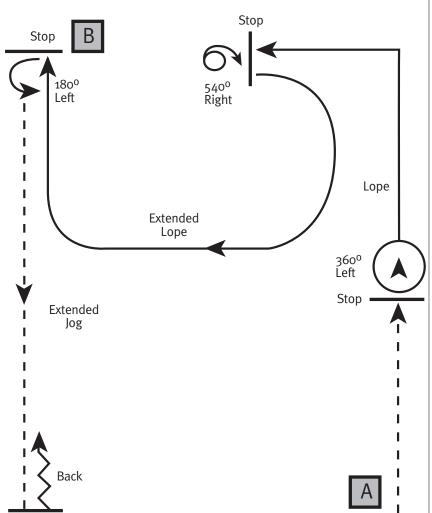


2024 US Nationals 2191 Western Horsemanship 50 & Over AATR SF/F Section

Western Horsemanship

The drawn description of this pattern is only intended for the general depiction of the pattern.

Exhibitors should utilize the arena to best exhibit their horses.



Be ready at marker A. Jog half way.

Stop and perform a 360-degree turn left on the haunches.

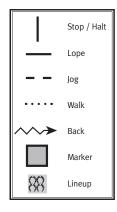
Lope on the left lead until even with marker B and make a square corner toward B.

Half way to marker B. Stop and perform a 540-degree turn right on the haunches.

Extended lope on right lead to marker B. Stop.

Perform a 180-degree turn left on the haunches. Extend the jog until even with marker A.

Stop and back one horse length. Return to lineup at the jog or exit arena at the jog.



This pattern is appropriate to use for all age groups

If used at a Regional or National Show, pattern may not be run from the lineup.

61 REV 072116